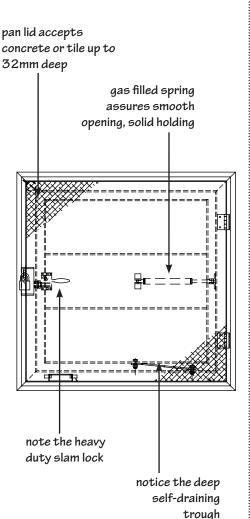
msu type MPAN access hatches




Superior
Pan Lid
Access Hatches;
Canadian
Designed And
Built.


Check These End User Benefits:

- Pan lid accepts, concrete and tile.
- Drip Proof, gasketed drain channel.
- Drain pipe elbow supplied, ready for drain pipe installation.
- Butt & continuous hinges.
- Gas springs for smooth and easy operation.
- Flush design eliminates tripping hazards.
- Slam lock and removable handle.
- Tamper proof hardware.
- All Stainless Steel type 316 hardware.
- Simple to cast in place.
- Welding to CSA W47.2 certification.
- Strong, withstands live load of 14KN per square meter and also available in occasional traffic loads for heavy duty applications.









Secure access to: Wells, Leachate, Manholes, Chambers, Reservoirs, Tanks, and Pumping Stations

> Available in: Single door Double door Parallel door Triple door and Multi Door configurations to suit virtually any size

Standards

Conform to CAN-S157 Strength design in aluminum. Conform to CSA W59.2 Welded Aluminum Construction and CSA W47.2M certification of companies fusion welding of aluminum.

Materials

Aluminum extruded shapes to CSA HA.5-M1980 alloy 6061-T6. Aluminum tread plate to CSA HA.5-M1980 alloy 6061-T6. Fasteners, gas spring an hold open arm in 316 stainless steel.

Certified Welding MSU is certified by the Canadian Welding Bureau to CSA standard W47.2 - aluminum fabrication; which specifies the minimum requirements which a company must meet and adhere to in order to obtain and maintain certification.

Information available on request; price list, shop drawings, specification details, material specifications and installation instructions.



2222 South Sheridan Way Building 3, Unit 300 Mississauga, Ontario L5J 2M4 Voice: 905-823-4340 Fax: 905-823-4947 Toll Free: 1-800-268-5336

Check us out on the web at www.msumississauga.com or email us at sales@msumississauga.com

